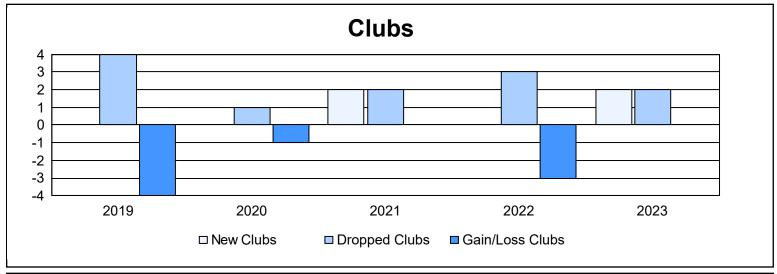
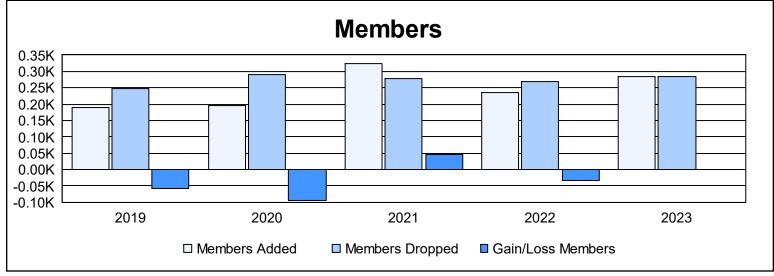
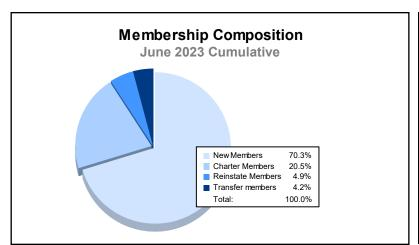
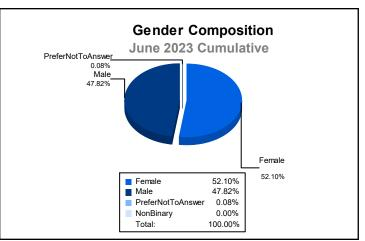
District 35 O As of June 2023 Cumulative

Year	New Clubs	Dropped Clubs	Gain/ Loss Clubs	New Members	Charter Members	Reinstate Members	Transfer Members	Total Member Added	Total Members Dropped	Gain/ Loss Members
2018-2019	0	4	-4	153	4	11	22	190	249	-59
2019-2020	0	1	-1	101	4	66	24	195	289	-94
2020-2021	2	2	0	210	75	19	20	324	279	45
2021-2022	0	3	-3	185	6	20	24	235	268	-33
2022-2023	2	2	0	199	58	14	12	283	284	-1
Average	1	2	-2	170	29	26	20	245	274	-28









MBR0065 Page 2 of 2 5/10/2024 0:27:56PM